

# ROITHNER LASERTECHNIK GIBBH

WIEDNER HAUPTSTRASSE 76 IO40 VIENNA AUSTRIA TEL. +43 I 586 52 43 -0, FAX. -44, OFFICE@ROITHNER-LASER.COM



# ELJ-465-627



#### **TECHNICAL DATA**

# High Power LED, Jumbo Package

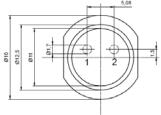
**InGaN** 

ELJ-465-627 is high power LED in an black anodised aluminium case, with thread socket for easy handling and heat sink mounting.

It is designed for medical appliances, remote control and optical communications, light barriers, measurement systems, etc.

## **Specifications**

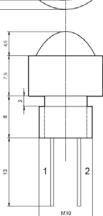
- Technology: InGaN, 1 power LED chip
- Peak Wavelength: typ. 465 nm
- Optical Ouput Power: typ. 150 mW
- Package: Jumbo, metal case with plastic lens



## Absolute Maximum Ratings (T<sub>C</sub>=25°C)

Item	Symbol	Value	Unit
Power Dissipation	P <sub>D</sub>	2.8	W
Forward Current	I <sub>F</sub>	0.7	Α
Pulse Forward Current *	I <sub>FP</sub>	1.0	Α
Operating Temperature	T <sub>opr</sub>	-25 +100	°C
Storage Temperature	T <sub>stg</sub>	-25 +100	°C
Junction Temperature	T <sub>i</sub>	100	°C

on heat sink (S ≥ 200 cm²)



#### Outline:

 $H = 12.4 \text{ mm } (\pm 0.5)$  $D = 16 \text{ mm } (\pm 0.5)$ 

Thread M10

PIN	Function		
1	LED Cathode		
2	LED Anode		

(Unit: mm)

## Specifications (T<sub>C</sub>=20°C)

Item	Test Condition	Symbol	Min.	Тур.	Max.	Unit		
Optical Specifications								
Radiant Power	$I_F = 350 \text{ mA}$	Фе	100	150	-	mW		
Radiant Power *	$I_F = 500 \text{ mA}$	Фе	-	200	-	mW		
Radiant Intensity	$I_F = 350 \text{ mA}$	l <sub>e</sub>	420	630	-	mW/sr		
Radiant Intensity *	$I_F = 500 \text{ mA}$	l <sub>e</sub>	-	840	-	mW/sr		
Luminous Intensity	$I_F = 350 \text{ mA}$		14	21	-	cd		
Luminous Intensity *	$I_F = 500 \text{ mA}$		-	28	-	cd		
Peak Wavelength	$I_F = 350 \text{ mA}$	$\lambda_{p}$	455	465	475	nm		
Spectral Bandwidth at 50%	$I_F = 350 \text{ mA}$	$\Delta\lambda_{0.5}$	-	20	-	nm		
Viewing Angle	$I_F = 350 \text{ mA}$	φ	-	20	-	deg		
Electrical Specifications								
Forward Voltage	$I_F = 350 \text{ mA}$	$U_F$	-	3.2	3.8	V		
Forward Voltage *	$I_F = 500 \text{ mA}$	$U_F$	-	3.4	-	V		
Switching Time	$I_F = 350 \text{ mA}$	t <sub>r</sub> , t <sub>f</sub>	-	20/25	-	ns		
Reverse Voltage	$I_R = 100  \mu A$	$U_R$	5	-	-			
Thermal Resistance Junction-Case		R <sub>thJC</sub>	-	10	-	K/W		

<sup>\*</sup> only recommended on optimal heat sink

<sup>\*</sup> pulse width ≤ 10µs, f ≤ 500 Hz

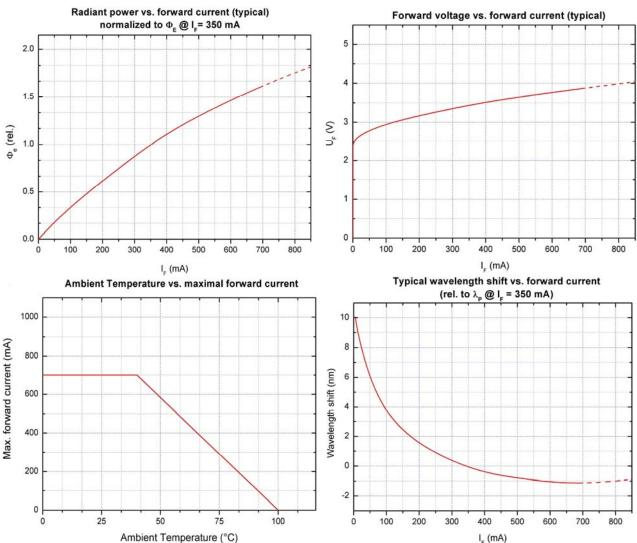


# ROITHNER LASERTECHNIK GIRDH



WIEDNER HAUPTSTRASSE 76 IO40 VIENNA AUSTRIA TEL. +43 I 586 52 43 -0, FAX. -44, OFFICE@ROITHNER-LASER.COM

# **Typical Performance Curves**





## Remarks concerning optical radiation safety\*

At low forward current (<150 mA), and continuous operation, this LED may be classified as LED product *Class 2*, according to standard IEC 60825-1:A2. *Class 2* products emit in the visible region, damaging exposure is usually prevented through avert reactions including blink reflex. It can be expected that these reactions provide sufficient protection under reasonably predictable conditions. This also implicates a direct observation of the light beam by means of optical instruments.

If intended to operate at higher current, this product should be classified as LED product *Class 2M*, according to standard IEC 60825-1:A2. *Class 2M* products are safe to eyes and skin under normal conditions, including when users view the light beam directly. These products emit in the visible region and it is presumed that the human blink reflex will be sufficient to prevent damaging exposure, but if the beam is focused down, damaging levels of radiation may be reached. Therefore, users should not incorporate optics that could concentrate the output into the eyes.

\*Note: Safety classification of an optical component mainly depends on the intended application and the way the component is being used. Furthermore, all statements made to classification are based on calculations and are only valid for this LED "as it is", and at continuous operation. Using pulsed current or altering the light beam with additional optics may lead to different safety classifications. Therefore these remarks should be taken as recommendation and guideline only.

#### Notes

- The mentioned specifications are for reference purpose only and subjected to change without prior notice.
- All measurements carried out on blank aluminium heat sink, S = 180 cm<sup>2</sup>, passive cooling. Measurement results and curve characteristics obtained with other heat sinks may differ.
- Do not view directly into the emitting area of the LED during operation!
- This high power LED must be cooled!





# ROITHNER LASERTECHNIK GIRDH

WIEDNER HAUPTSTRASSE 76





## Handling precautions

To prevent damage to the LED during soldering and assembly, following precautions have to be taken into account.

a) The bending point of the lead frame should b) While bending, the base of the lead frame has be located at least 2.5 mm away from the to be fixed with radio pliers or similar. body.





soldering.

c) To ensure an adequate strain relief, the d) Avoid any torsion or tensile loading of the lead lead frames have to be firmly fixed during frames, especially when they have been heated after being soldered.





e) LEDs are static sensitive devices, so adequate handling precautions have to be taken, e.g. wearing grounding wrist straps.

