

### ROITHNER LASERTECHNIK GIRDH

MIEDNER HAUPTSTRASSE 76 IO40 VIENNA AUSTRIJ TEL. +43 I 586 52 43 -0, FAX. -44, OFFICE@ROITHNER-LASER.COM



### LED850-66-60

TECHNICAL DATA

### High Power LED Array, 60 chips



LED850-66-60 is a wide viewing and extremely high output power illuminator assembled with a total of 60 high efficiency AlGaAs diode chips, mounted on a metal stem TO-66 with AlN ceramics and covered with double coated clear silicone and epoxy resin.

These devices are designed for high current operation with proper heat sinking to improver thermal conductive efficiency.

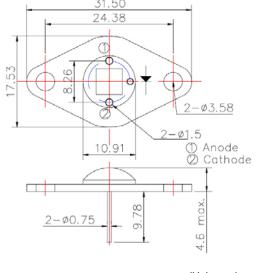
### **Specifications**

Structure: AlGaAs, 60 LED chips
 Peak Wavelength: 850 nm
 Optical Output Power: 1.5 W
 Package: TO-66 stem with AIN
 Lens: clear silicone and epoxy resin

### Absolute Maximum Ratings ( $T_A$ =25°C)

Item	Symbol	Value	Unit
Power Dissipation	$P_D$	7.5	W
Forward Current	I <sub>F</sub>	1.2	Α
Pulse Forward Current *1	I <sub>FP</sub>	6	Α
Reverse Voltage	$V_R$	50	V
Operating Temperature	$T_{opr}$	-30 +80	°C
Storage Temperature	T <sub>stg</sub>	-30 +110	°C
Soldering Temperature *2	T <sub>sol</sub>	240	°C

 $<sup>^{*1}</sup>$  duty = 1%, pulse width = 1  $\mu$ s



(Unit: mm)

### **Electro-Optical Characteristics**

Item	Symbol	Condition	Min.	Тур.	Max.	Unit
Peak Wavelength	$\lambda_{P}$	$I_F = 800 \text{ mA}$	840	850	860	nm
Half Width	Δλ	$I_F = 800 \text{ mA}$	-	40	-	nm
Total Radiated Power	Po	$I_F = 800 \text{ mA}$	ı	1.5	1	W
		$I_{FP} = 5 A$	ı	9.0	ı	
Radiant Intensity	I <sub>E</sub>	$I_F = 800 \text{ mA}$	ı	400	ı	mW/sr
Forward Voltage	$V_{F}$	$I_F = 800 \text{ mA}$	ı	7.5	1	V
Reverse Voltage	$V_R$	$I_R = 10 \mu A$	50	ı	ı	V
Viewing Half Angle	Θ <sub>1/2</sub>	$I_F = 800 \text{ mA}$	-	±60	-	deg.
Rise Time	t <sub>R</sub>	$I_F = 100 \text{ mA}$	-	30	-	ns
Fall Time	t <sub>F</sub>	$I_F = 100 \text{ mA}$	-	20	-	ns

Heat Sink is required, to keep the LED at ≤60 °C.

**Note:** The above specifications are for reference purpose only and subjected to change without prior notice.

<sup>\*2</sup> must be completed within 3 seconds at 260°C

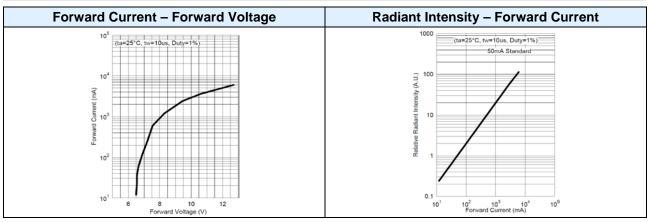


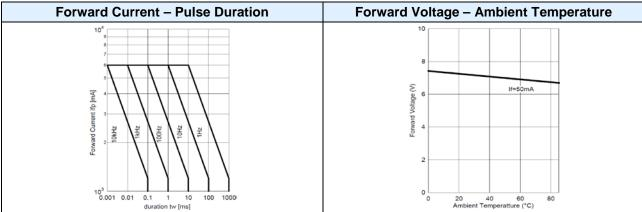
## ROITHNER LASERTECHNIK GmbH

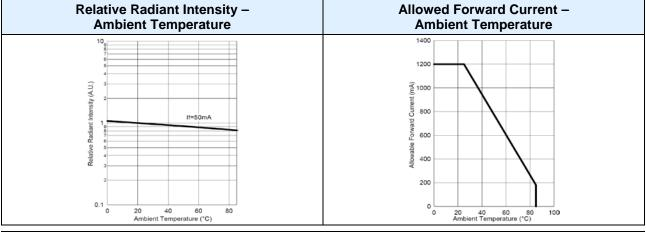
WIEDNER HAUPTSTRASSE 76 IO40 VIENNA AUSTRIA
TEL. +43 I 586 52 43 -0, FAX. -44, OFFICE@ROITHNER-LASER.COM

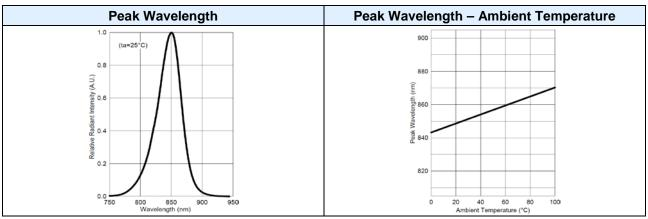


### **Typical Performance Curves**











### ROITHNER LASERTECHNIK GIRDH

WIEDNER HAUPTSTRASSE 76 IO40 VIENNA AUSTRIA TEL. +43 I 586 52 43 -0, FAX. -44, OFFICE@ROITHNER-LASER.COM



#### Precaution for Use

#### 1. Cautions

- This high power LED must be cooled!
- DO NOT look directly into the emitting area of the LED during operation!
- WARNING: LED is emitting invisible light!

# NOTE LED MUST BE COOLED

### 2. Soldering Conditions

- DO NOT apply any stress to the lead particularly when heat.
- After soldering the LEDs should be protected from mechanical shock or vibration until the LEDs return to room temperature.
- When it is necessary to clamp the LEDs to prevent soldering failure, it is important to minimize the mechanical stress on the LEDs.

#### 3. Static Electricity

- The LEDs are very sensitive to Static Electricity and surge voltage. So it is recommended that a wrist band and/or an antielectrostatic glove be used when handling the LEDs.
- All devices, equipment and machinery must be grounded properly.
   It is recommended that precautions should be taken against surge voltage to the equipment that mounts the LEDs.



#### 4. Heat Generation

- Thermal design of the end product is of paramount importance. Please consider the heat generation of the LED when making the system design. The coefficient of temperature increase per input electric power is affected by the thermal resistance of the circuit board and density of LED placement on the board, as well as other components. It is necessary to avoid intense heat generation and operate within the maximum ratings given in the specification.
- The operating current should be decided after considering the ambient maximum temperature of LEDs.

### 5. Storage

- The LEDs should be stored at 30°C or less and 60%RH or less after being shipped and the storage life limits are 3 months. If the LEDs are stored for 3 months or more, they can be stored for a year in a sealed container with nitrogen atmosphere and moisture absorbent material.
- Please avoid rapid transitions in ambient temperature, especially in high humidity environments where condensation can occur.