

ROITHNER LASERTECHNIK GIRBH

MIEDNER HAUPTSTRASSE 76 IO40 VIENNA AUSTRIA TEL. +43 I 586 52 43 -0, FAX. -44, OFFICE@ROITHNER-LASER.COM



LED720-66-60

TECHNICAL DATA



High Power LED Array, 60 chips

AIGaAs

LED720-66-60 is a wide viewing and extremely high output power illuminator assembled with a total of 60 high efficiency AlGaAs diode chips, mounted on a metal stem TO-66 with AlN ceramics and covered with double coated clear silicone and epoxy resin.

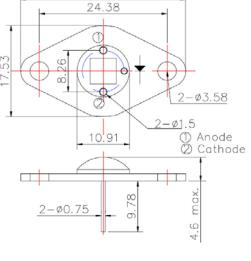
These devices are designed for high current operation with proper heat sinking to improver thermal conductive efficiency.

Specifications

Structure: AlGaAs, 60 LED chips
Peak Wavelength: 720 nm
Optical Output Power: 550 mW
Package: TO-66 stem with AIN clear silicone and epoxy resin

Absolute Maximum Ratings (T_A =25°C)

Item	Symbol	Value	Unit
Power Dissipation	P_{D}	8.0	W
Forward Current	I _F	750	mΑ
Pulse Forward Current *1	I _{FP}	3	Α
Reverse Voltage	V_R	50	V
Junction Temperature	TJ	100	°C
Thermal Resistance *2	R _{TH}	2	K/W
Operating Temperature	T_{opr}	-30 +80	°C
Storage Temperature	T _{stg}	-30 +110	°C
Soldering Temperature *3	T _{sol}	240	°C



31.50

Electro-Optical Characteristics

Item	Symbol	Condition	Min.	Тур.	Max.	Unit
Peak Wavelength	λ_{P}	$I_F = 600 \text{ mA}$	-	720	-	nm
Half Width	Δλ	$I_F = 600 \text{ mA}$	ı	30	-	nm
Total Radiated Power	Po	$I_F = 600 \text{ mA}$	ı	550	-	mW
		$I_{FP} = 3 A$	ı	2750	-	
Radiant Intensity	I _E	$I_F = 600 \text{ mA}$	-	180	-	mW/sr
Forward Voltage	V_{F}	$I_F = 600 \text{ mA}$	ı	9.5	-	V
Reverse Voltage	V_R	$I_R = 10 \mu A$	50	-	-	V
Viewing Half Angle	Θ _{1/2}	$I_F = 600 \text{ mA}$	ı	±60	-	deg.
Rise Time	t_{R}	$I_F = 600 \text{ mA}$	ı	100	-	ns
Fall Time	t _F	$I_F = 600 \text{ mA}$	-	100	-	ns

Heat Sink is required, to keep the LED at ≤60 °C.

Note: The above specifications are for reference purpose only and subjected to change without prior notice.

⁽Unit: mm)

 $^{^{*1}}$ duty = 1%, pulse width = 1 μ s

^{*2} junction – package, mounted on heat sink

^{*3} must be completed within 3 seconds at 260°C



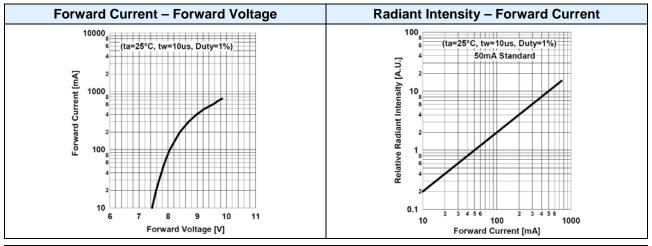
ROITHNER LASERTECHNIK GIRDH

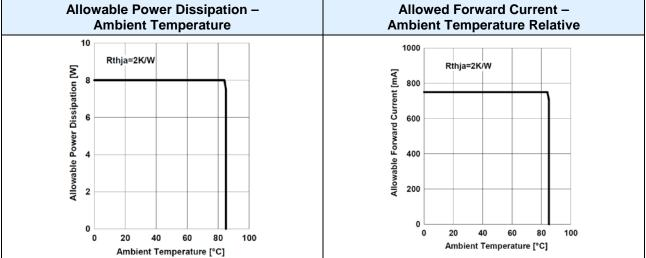
WIEDNER HAUPTSTRASSE 76

1040 VIENNA TEL. +43 I 586 52 43 -0, FAX. -44, OFFICE@ROITHNER-LASER.COM



Typical Performance Curves





Precaution for Use

1. Cautions

- This high power LED must be cooled!
- DO NOT look directly into the emitting area of the LED during operation!
- WARNING: LED is emitting invisible light!



2. Soldering Conditions

- DO NOT apply any stress to the lead particularly when heat.
- After soldering the LEDs should be protected from mechanical shock or vibration until the LEDs return to room temperature.
- When it is necessary to clamp the LEDs to prevent soldering failure, it is important to minimize the mechanical stress on the LEDs.

3. Static Electricity

- The LEDs are very sensitive to Static Electricity and surge voltage. So it is recommended that a wrist band and/or an antielectrostatic glove be used when handling the LEDs.
- All devices, equipment and machinery must be grounded properly. It is recommended that precautions should be taken against surge voltage to the equipment that mounts the LEDs.





TEL. +43 I 586 52 43 -0, FAX. -44, OFFICE@ROITHNER-LASER.COM



4. Heat Generation

Thermal design of the end product is of paramount importance. Please consider the heat generation of the LED when making the system design. The coefficient of temperature increase per input electric power is affected by the thermal resistance of the circuit board and density of LED placement on the board, as well as other components. It is necessary to avoid intense heat generation and operate within the maximum ratings given in the specification.

WIEDNER HAUPTSTRASSE 76

The operating current should be decided after considering the ambient maximum temperature of LEDs.

5. Storage

- The LEDs should be stored at 30°C or less and 60%RH or less after being shipped and the storage life limits are 3 months. If the LEDs are stored for 3 months or more, they can be stored for a year in a sealed container with nitrogen atmosphere and moisture absorbent material.
- Please avoid rapid transitions in ambient temperature, especially in high humidity environments where condensation can occur.