LED720-03AU

- Red Through Hole LED
- 720 nm, 7 mW
- AlGaAs chip, 350 x 350 μm
- 5 mm Epoxy Resin Package
- Beam Angle: ±9°





Description

LED720-03Au is an AlGalnP based red LED, emitting at a peak wavelength of typically 720 nm and optical output power of 7 mW @ 20 mA. It comes in a **5 mm through hole** clear epoxy resin mold package with a beam angle of ±9°. Different beam angle variants are available on request.

Maximum Ratings*

Doubleston	Compleal	Va	I lmi4		
Parameter	Symbol	Min.	Max.	Unit	
Power Dissipation	PD		180	mW	
Forward Current	IF		75	mA	
Pulse Forward Current **	I FP		300	mA	
Reverse Voltage	VF		5	V	
Thermal Resistance	RTHJA		280	K/W	
Junction Temperature	TJ		120	°C	
Operating Temperature	TCASE	- 40	+ 100	°C	
Storage Temperature	T _{STG}	- 40	+ 100	°C	
Lead Solder Temperature (t _{max.} 3s)	T _{SLD}		+ 265	°C	

^{*}Operating close to or exceeding these parameters may damage the device

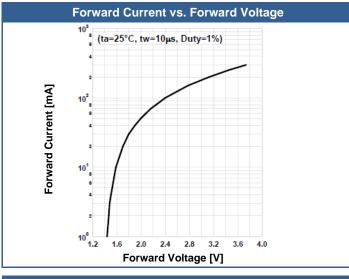
Electro-Optical Characteristics (TCASE = 25°C)

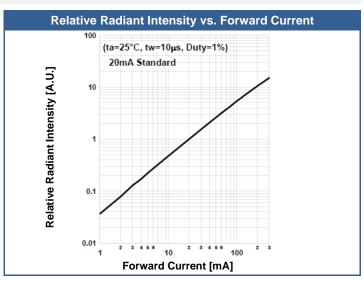
Parameter	Symbol	Conditions	Min.	Values Typ.	Max.	Unit
Peak Wavelength	λ_P	I _F =20 mA	710		730	nm
Half Width	λ_{Δ}	$I_F = 20 \text{ mA}$		23		nm
Forward Voltage	VF	$I_F = 20 \text{ mA}$		1.7	2.3	V
	V _{FP}	I _{FP} =300 mA*		3.7		
Total Radiated Power	Po	$I_F = 20 \text{ mA}$		7		mW
		I _{FP} =300 mA*		100		
Radiant Intensity	lE	I _F =20 mA		58		mW/sr
		I _{FP} =300 mA*		880		
Beam Angle	2θ _{1/2}	I _F =20 mA		18		deg.
Rise Time	t r	$I_F = 20 \text{ mA}$		10		ns
Fall Time	t f	I _F =20 mA		15		ns

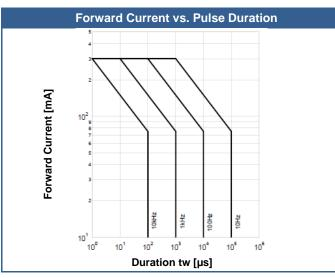
 $^{^{*}}$ duty cycle = 1 %, pulse width = 10 μs

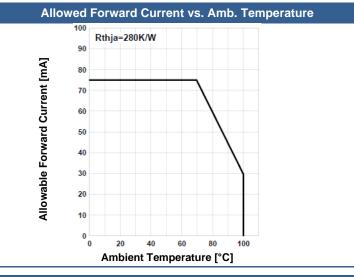
^{**} duty cycle = 1 %, pulse width = 10 μ s

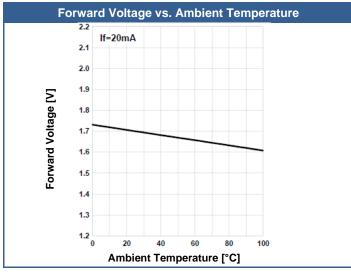
Typical Performance Curves

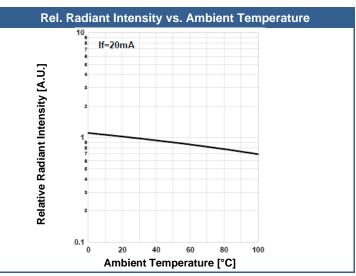




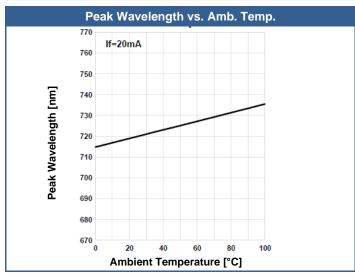


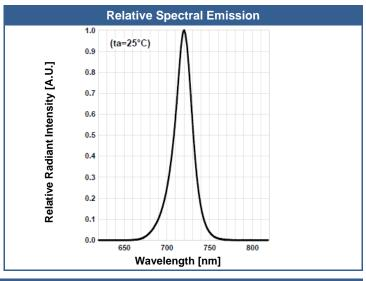


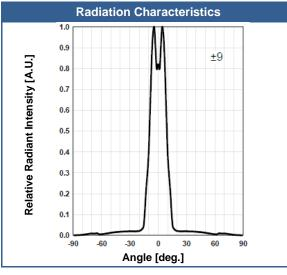


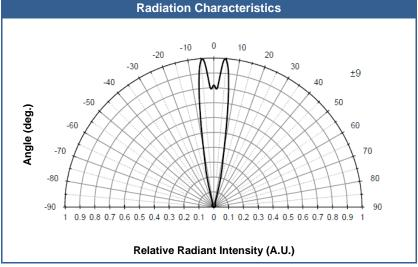


Typical Performance Curves

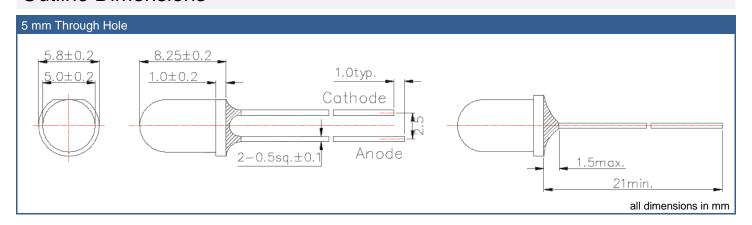








Outline Dimensions



General Notes

Soldering

- · Do avoid overheating of the LED
- Do avoid electrostatic discharge (ESD)
- Do avoid mechanical stress, shock, and vibration
- Do only use non-corrosive flux
- Do not apply current to the LED until it has cooled down to room temperature after soldering

Cleaning

- · Cleaning with isopropyl alcohol, propanol, or ethyl alcohol is recommended
- DO NOT USE acetone, chloroseen, trichloroethylene, or MKS
- DO NOT USE ultrasonic cleaners

Static Electricity

- LEDs are sensitive to electrostatic discharge (ESD).
- Precautions against ESD must be taken when handling or operating these LEDs
- Surge voltage or electrostatic discharge can result in complete failure of the LED.

Radiation

- During operation these LEDs do emit light, which could be hazardous to skin and eyes, and may cause cancer.
- Do avoid exposure to the emitted light. Protective glasses if needed
- It is further advised to attach a warning label on products/systems.

Operation

- Do only operate LEDs with a current source.
- Running these LEDs from a voltage source will result in complete failure of the device.
- Current of a LED is an exponential function of the voltage across it. Usage of current regulated drive circuits is mandatory.

© All Rights Reserved

The above specifications are for reference purpose only and subjected to change without prior notice